Primary lithium battery

LS 33600

3.6 V Primary lithium-thionyl chloride (Li-SOCl₂) High energy D-size bobbin cell



Benefits

- High voltage response, stable during most of the lifetime of the application
- Wide operating temperature range (-60°C/85°C)
- Easy integration in compact system
- Low self-discharge rate (less than 1 % after 1 year of storage at + 20°C)

Key features

- Stainless steel container
- Hermetic glass-to-metal sealing
- Built-in safety vent
- Finish with or without flat positive end
- Non-flammable electrolyte
- Compliant with IEC 60086-4 safety standard and IEC 60079-11 intrinsic safety standard
- Underwriters Laboratories (UL)
 Component Recognition
 (File Number MH 12609)
- Restricted for transport (Class 9)

Main applications

- Utility metering
- Automatic meter readers
- Buoys
- Measuring equipment
- Industrial applications
- Professional electronics
- Marine equipment

Optional upon request

• Low magnetic version

Cell size refere	nces	D	
Electrical characteristics			
(typical values relative	to cells stored for one year or less at + 30°C max.)		
•	V cut-off. The capacity restored by the cell varies drain, temperature and cut-off)	17.0 Ah	
Open circuit voltage	(at + 20°C)	3.67 V	
Nominal voltage	(at 0.7 mA + 20°C)	3.6 V	
Nominal energy		61.2 Wh	

Pulse capability: Typically up to 400 mA

Maximum recommended continuous current

 $(400~\text{mA}/0.1~\text{second pulses},\ drained\ every\ 2\ mn\ at\ +\ 20^{\circ}\text{C}\ from\ undischarged\ cells\ with\ 10\ \mu\text{A}\ base\ current,\ yield\ voltage\ readings\ above\ 3.0\ V.$ The readings may vary according to the pulse characteristics, the temperature, and the cell's previous history. Fitting the cell with a capacitor may be recommended in severe conditions. Consult Saft)

(to maintain cell heating within safe limits. Battery packs may imply lower level of maximum current and may request specific thermal protection. Consult Saft)				
Storage	(recommended) (for more severe conditions, consult Saft)	+ 30°C (+ 86°F) max		
Operating temperature range		- 60°C/+ 85°C		
(Operation above ambient T may lead to reduced capacity and lower voltage readings at the beginning of pulses. Consult Saft)		(- 76°F/+ 185°F)		

Physical characteristics

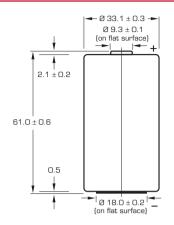
Diameter (max)	33.4 mm (1.32 in)
Height (max)	60.2 or 61.6 mm (2.37 in or 2.42 in) depending on finish type
Typical weight	90 g (3.2 oz)
Li metal content	approx. 4.5 g
Available termination suffix	
CN, CNR CNA (AX) FL	radial tabs axial leads flying leads <i>etc.</i>



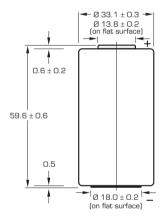


250 mA

LS 33600



Finished version with protruding positive end cap



Finished version with flat positive end cap

Dimensions in mm.

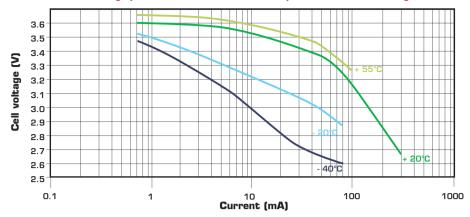
Storage

 The storage area should be clean, cool (preferably not exceeding + 30°C), dry and ventilated.

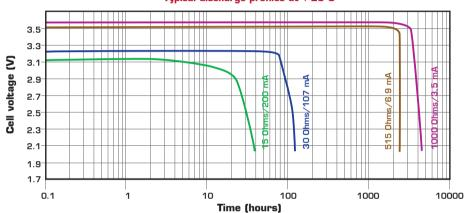
Warning

- Fire, explosion and burn hazard.
- Do not recharge, short circuit, crush, disassemble, heat above 100°C (212°F), incinerate, or expose contents to water.
- Do not solder directly to the cell (use tabbed cell versions instead).

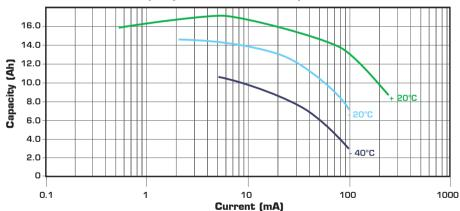
Voltage plateau versus Current and Temperature (at mid-discharge)



Typical discharge profiles at + 20°C



Restored Capacity versus Current and Temperature (2.0 V cut-off)



Doc. Nº 31007-2-0710

Information in this document is subject to change without notice and becomes contractual only after written confirmation by Saft. For more details on primary lithium technologies please refer to Primary Lithium Batteries Selector Guide Doc N $^\circ$ 31048-2. Published by the Communications Department.



Produced by Arthur Associates Limited.

